Suburb Profile Report

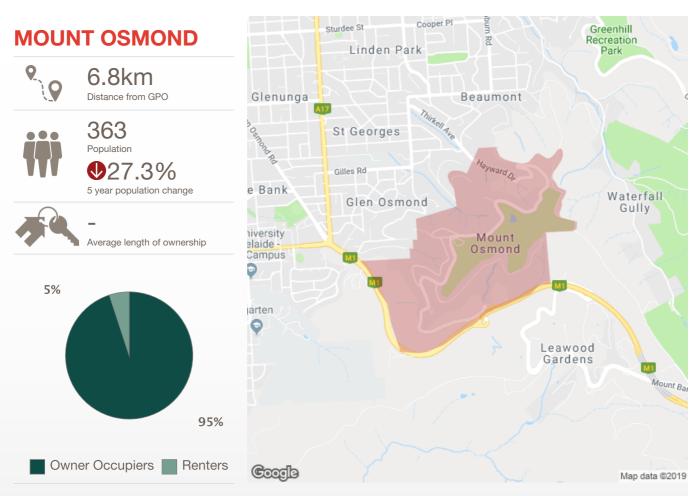
Mount Osmond SA 5064

Prepared on: 09 August 2019

Prepared by:	Christos Raptis
Phone:	0407 836 954
Email:	christos@raptisrealestate.com.au







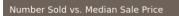
The size of Mount Osmond is approximately 2.1 square kilometres. It has 3 parks covering nearly 13.4% of total area. The population of Mount Osmond in 2011 was 499 people. By 2016 the population was 363 showing a population decline of 27.3% in the area during that time. The predominant age group in Mount Osmond is 50-59 years. Households in Mount Osmond are primarily couples with children and are likely to be repaying \$1400 - \$1799 per month on mortgage repayments. In general, people in Mount Osmond work in a professional occupation. In 2011, 93.4% of the homes in Mount Osmond were owner-occupied compared with 94.5% in 2016. Currently the median sales price of houses in the area is \$900,000.

	#	Ē	SS	
	Total dwellings	Total new listings*	Median Value	Total number currently listed
	140	12	\$931,107	3
	-	-	-	0
*Total number of uniqu	ue properties listed for sale over	the past 12 months.		

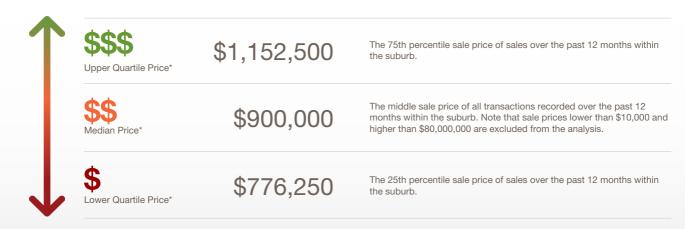
09 August 2019



HOUSES: FOR SALE

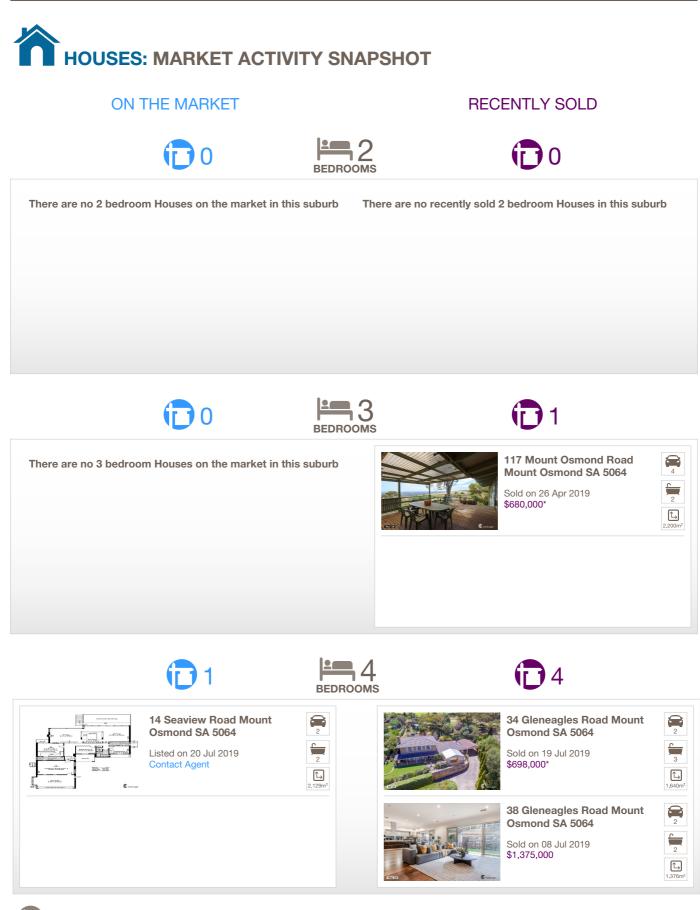






*Statistics are calculated over a rolling 12 month period



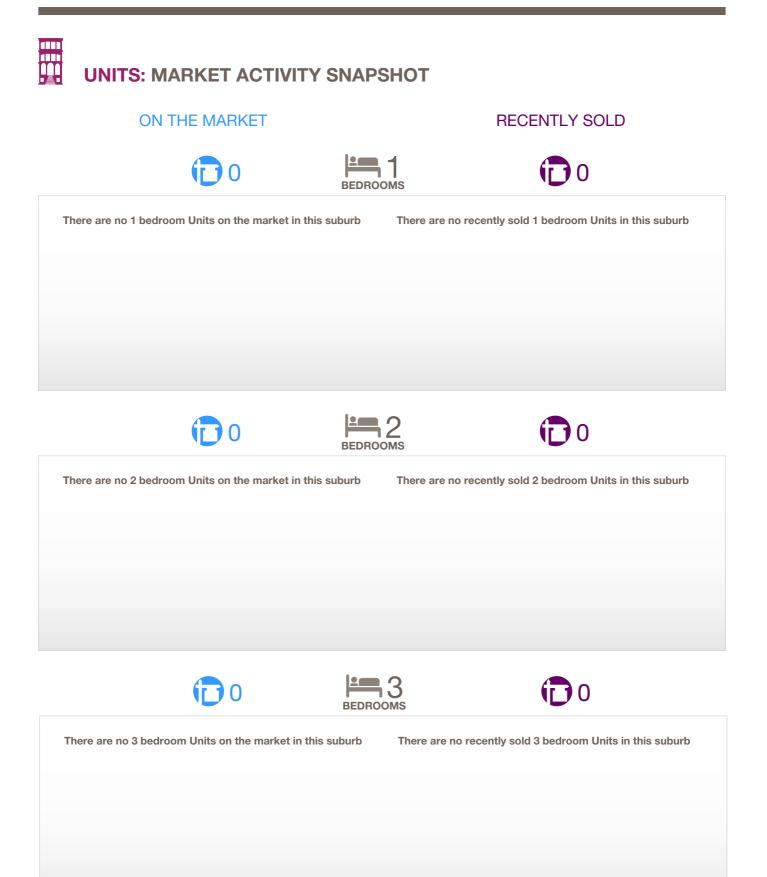


= number of houses currently On the Market or Sold within the last 6 months

*Agent advised

09 August 2019



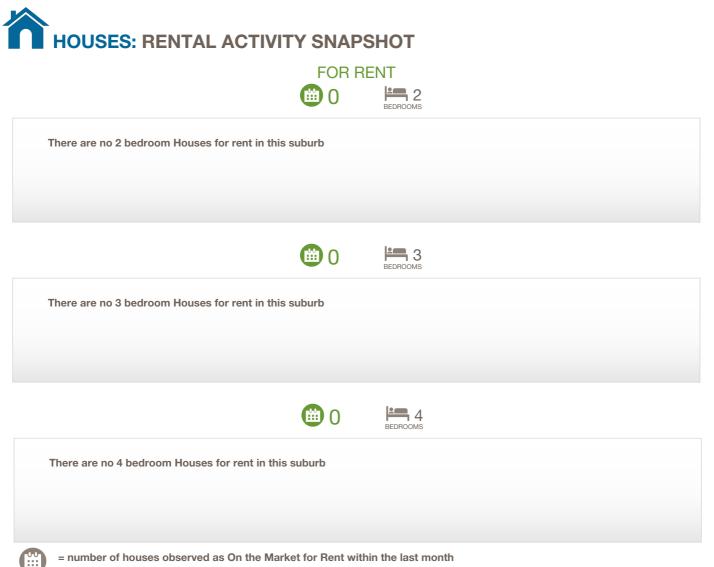


= number of units currently On the Market or Sold within the last 6 months

09 August 2019

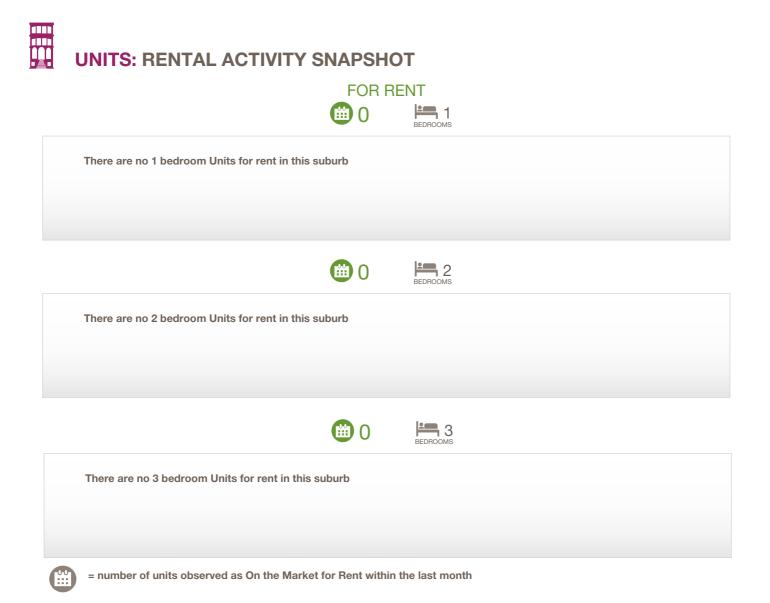
G





= number of houses observed as On the Market for Rent within the last month







▶ DISCLAIMER

CoreLogic Disclaimer

Whilst all reasonable effort is made to ensure the information in this publication is current, CoreLogic does not warrant the accuracy or completeness of the data and information contained in this publication and to the full extent not prohibited by law excludes all for any loss or damage arising in connection with the data and information contained in this publication.

The listing prices shown represent the first and last listing price CoreLogic recorded in the advertising campaign for the property. In some instances we may have derived the price from the advertisement text. Where we have been unable to derive the price from the advertisement text (for example "Auctions"), the discount calculations will be unavailable.

Census statistics are provided by the Australian Bureau of Statistics (ABS) available at http://www.abs.gov.au/ under Creative Commons Attribution 2.5 (http://creativecommons.org/licenses/by/2.5/au/legalcode).

State Government Copyright Notice and Disclaimer

SA - © 2019 Copyright in this information belongs to the South Australian Government and the South Australian Government does not accept any responsibility for the accuracy or completeness of the information or its suitability for purpose.

Publisher

RP Data Pty Ltd trading as CoreLogic Asia Pacific ABN 67 087 759 171 P: 1300 734 318 E: support@corelogic.com.au