

Glenside SA 5065

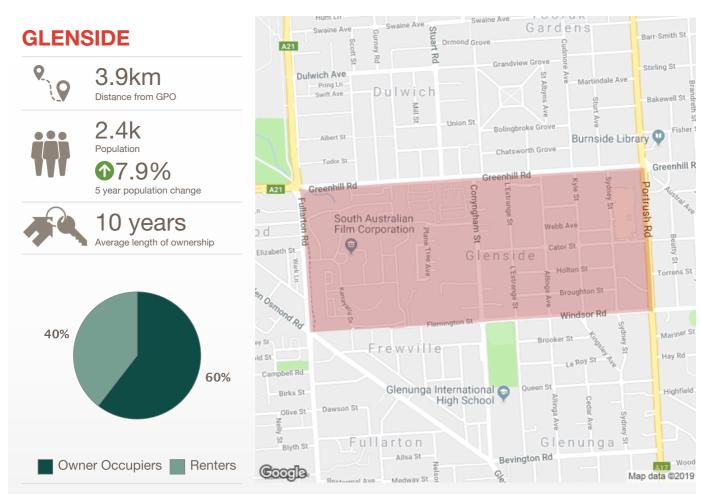
Prepared on: 09 August 2019

Prepared by: Christos Raptis Phone: 0407 836 954

Email: christos@raptisrealestate.com.au







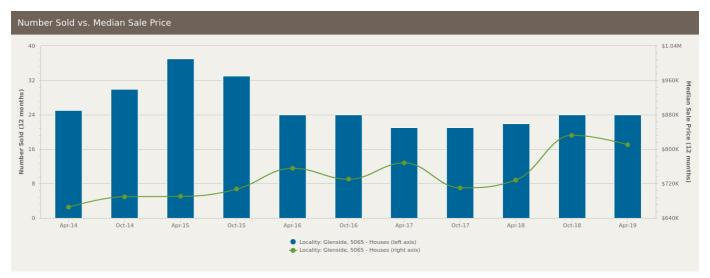
The size of Glenside is approximately 1.1 square kilometres. It has 2 parks covering nearly 0.6% of total area. The population of Glenside in 2011 was 2,236 people. By 2016 the population was 2,412 showing a population growth of 7.9% in the area during that time. The predominant age group in Glenside is 40-49 years. Households in Glenside are primarily couples with children and are likely to be repaying \$1000 - \$1399 per month on mortgage repayments. In general, people in Glenside work in a professional occupation. In 2011, 51.6% of the homes in Glenside were owner-occupied compared with 53.3% in 2016. Currently the median sales price of houses in the area is \$810,000.



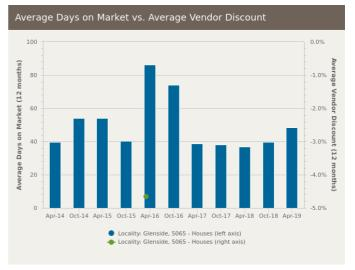




HOUSES: FOR SALE









*Statistics are calculated over a rolling 12 month period





HOUSES: MARKET ACTIVITY SNAPSHOT

ON THE MARKET

RECENTLY SOLD







There are no 2 bedroom Houses on the market in this suburb



7 Sydney Street Glenside SA 5065













43 Cedar Crescent Glenside SA 5065

Listed on 07 Aug 2019 \$680,000

Listed on 02 Aug 2019

Call Agent for details







47A L'Estrange Street Glenside SA 5065







3 Kyle Street Glenside SA 5065





35 Windsor Road Glenside SA 5065



Sold on 08 Jul 2019 \$580,000













7 Pepperbox Court Glenside SA 5065

Sold on 19 Jul 2019 \$0





10 Jacaranda Boulevard Glenside SA 5065

Sold on 01 Jul 2019 \$1,259,060





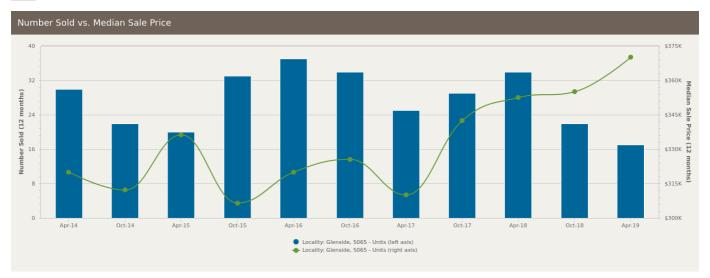
= number of houses currently On the Market or Sold within the last 6 months

*Agent advised



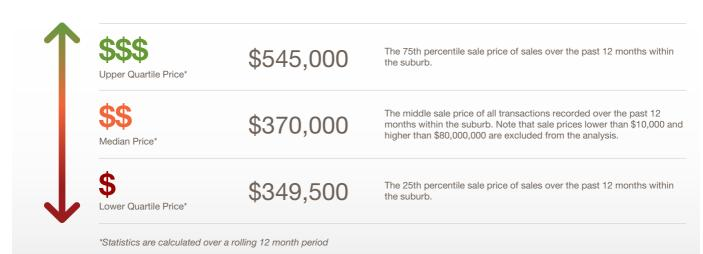


UNITS: FOR SALE













UNITS: MARKET ACTIVITY SNAPSHOT

ON THE MARKET

RECENTLY SOLD









3/16-18 L'Estrange Street Glenside SA 5065

Listed on 02 Aug 2019 \$255000



There are no recently sold 1 bedroom Units in this suburb









8/463A Portrush Road Glenside SA 5065

Listed on 26 Jul 2019 \$275,000





9/465 Portrush Road Glenside SA 5065

Sold on 12 Jun 2019 \$310,000





42A Cator Street Glenside SA 5065

Sold on 29 May 2019 \$495,000*











5/15 Amber Woods Drive Glenside SA 5065

Listed on 24 Jul 2019 \$565K - \$595K





26A Mulberry Road Glenside SA 5065

Sold on 17 May 2019 \$757,500





20 Mulberry Road Glenside SA 5065

Sold on 13 May 2019 \$867,100





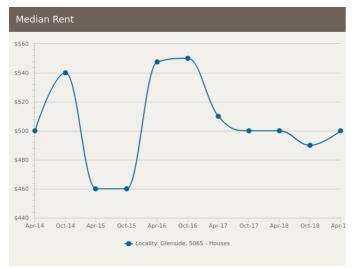
= number of units currently On the Market or Sold within the last 6 months

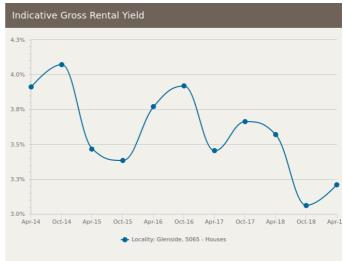
*Agent advised





HOUSES: FOR RENT







OUSES: RENTAL ACTIVITY SNAPSHOT

FOR RENT







3/2 Broughton Street Glenside SA 5065

Listed on 31 Jul 2019 \$345/W









8 Mulberry Road Glenside SA 5065

Listed on 07 Aug 2019 \$650/W





LOT 109 Mulberry Road Glenside SA 5065

Listed on 06 Aug 2019







There are no 4 bedroom Houses for rent in this suburb

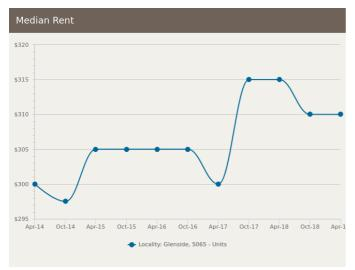


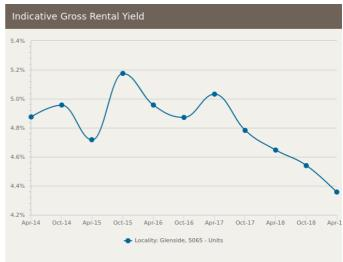
= number of houses observed as On the Market for Rent within the last month





UNITS: FOR RENT







UNITS: RENTAL ACTIVITY SNAPSHOT

FOR RENT







2/16-18 L'Estrange Street Glenside SA 5065

Listed on 24 Jul 2019 \$280/W









1/3 Almond Avenue Glenside SA 5065

Listed on 29 Jul 2019 \$360/W





9/465 Portrush Road Glenside SA 5065

Listed on 21 Jul 2019





1 3



14 Banksia Street Glenside SA 5065

Listed on 16 Jul 2019 \$600/W





2/15 Sydney Street Glenside SA 5065

Listed on 14 Jul 2019 \$520/W





= number of units observed as On the Market for Rent within the last month



DISCLAIMER

CoreLogic Disclaimer

Whilst all reasonable effort is made to ensure the information in this publication is current, CoreLogic does not warrant the accuracy or completeness of the data and information contained in this publication and to the full extent not prohibited by law excludes all for any loss or damage arising in connection with the data and information contained in this publication.

The listing prices shown represent the first and last listing price CoreLogic recorded in the advertising campaign for the property. In some instances we may have derived the price from the advertisement text. Where we have been unable to derive the price from the advertisement text (for example "Auctions"), the discount calculations will be unavailable.

Census statistics are provided by the Australian Bureau of Statistics (ABS) available at http://www.abs.gov.au/ under Creative Commons Attribution 2.5 (http://creativecommons.org/licenses/by/2.5/au/legalcode).

State Government Copyright Notice and Disclaimer

SA - © 2019 Copyright in this information belongs to the South Australian Government and the South Australian Government does not accept any responsibility for the accuracy or completeness of the information or its suitability for purpose.

Publisher

RP Data Pty Ltd trading as CoreLogic Asia Pacific ABN 67 087 759 171 P: 1300 734 318 E: support@corelogic.com.au