Suburb Profile Report

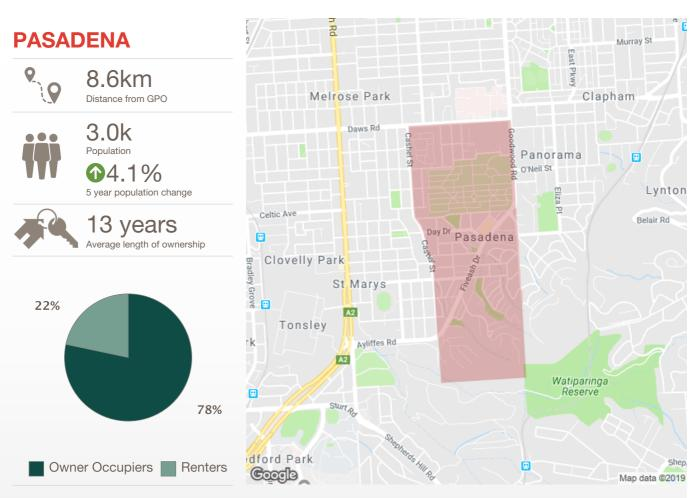
Pasadena SA 5042

Prepared on: 09 August 2019

Prepared by:	Christos Raptis
Phone:	0407 836 954
Email:	christos@raptisrealestate.com.au







The size of Pasadena is approximately 2.2 square kilometres. It has 11 parks covering nearly 12.4% of total area. The population of Pasadena in 2011 was 2,893 people. By 2016 the population was 3,013 showing a population growth of 4.1% in the area during that time. The predominant age group in Pasadena is 70-79 years. Households in Pasadena are primarily childless couples and are likely to be repaying \$1800 - \$2399 per month on mortgage repayments. In general, people in Pasadena work in a professional occupation. In 2011, 67.2% of the homes in Pasadena were owner-occupied compared with 66.2% in 2016. Currently the median sales price of houses in the area is \$566,250.



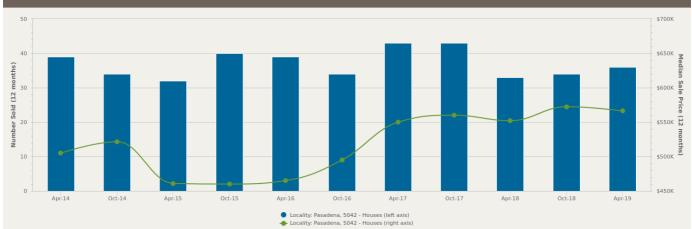
*Total number of unique properties listed for sale over the past 12 months.

09 August 2019



HOUSES: FOR SALE

Number Sold vs. Median Sale Price



Change in Median Price



Average Days on Market vs. Average Vendor Discount

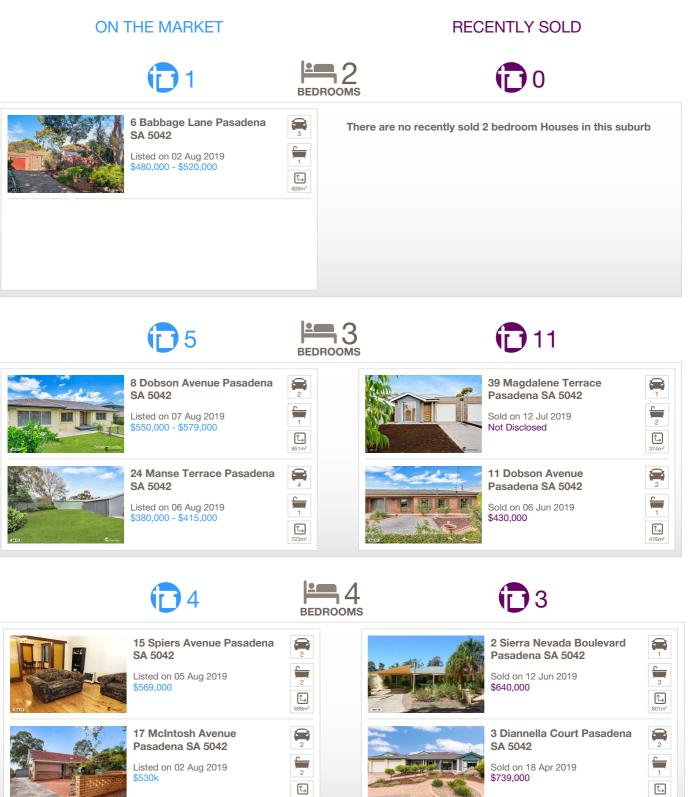


1	Upper Quartile Price*	\$717,500	The 75th percentile sale price of sales over the past 12 months within the suburb.
	SS Median Price*	\$566,250	The middle sale price of all transactions recorded over the past 12 months within the suburb. Note that sale prices lower than \$10,000 and higher than \$80,000,000 are excluded from the analysis.
\downarrow	S Lower Quartile Price*	\$471,750	The 25th percentile sale price of sales over the past 12 months within the suburb.
	*Statistics are calculated ove	r a rolling 12 month period	

09 August 2019





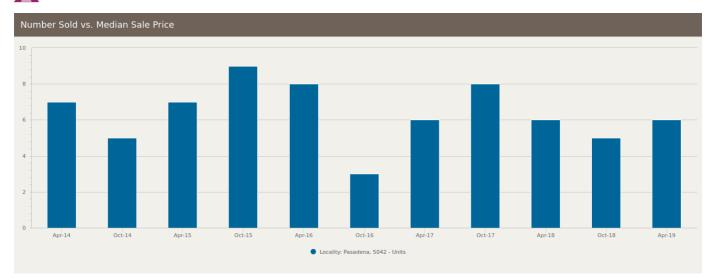


= number of houses currently On the Market or Sold within the last 6 months

09 August 2019



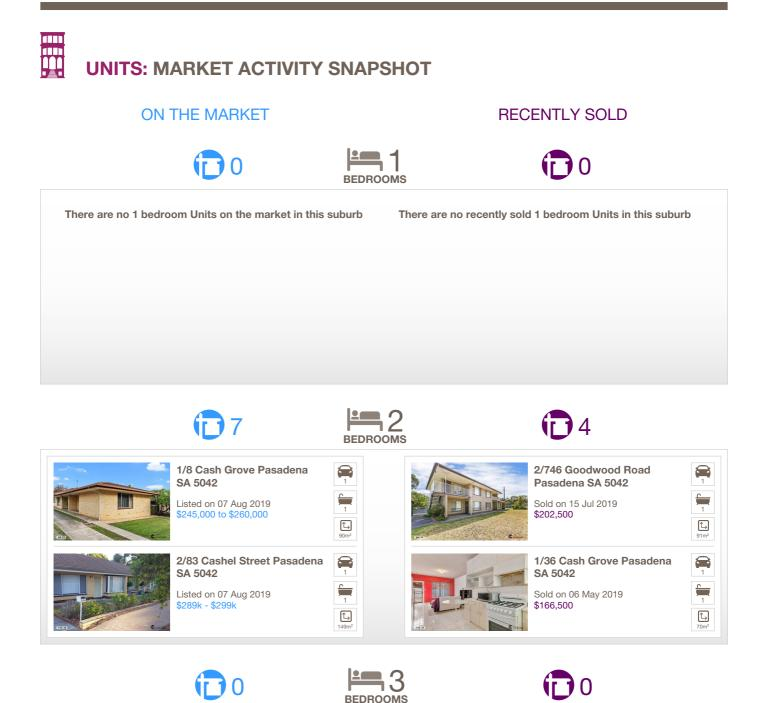
UNITS: FOR SALE



1	Upper Quartile Price*	\$263,000	The 75th percentile sale price of sales over the past 12 months within the suburb.
	\$\$ Median Price*	\$244,100	The middle sale price of all transactions recorded over the past 12 months within the suburb. Note that sale prices lower than \$10,000 and higher than \$80,000,000 are excluded from the analysis.
\downarrow	S Lower Quartile Price*	\$231,125	The 25th percentile sale price of sales over the past 12 months within the suburb.

*Statistics are calculated over a rolling 12 month period





There are no 3 bedroom Units on the market in this suburb

There are no recently sold 3 bedroom Units in this suburb

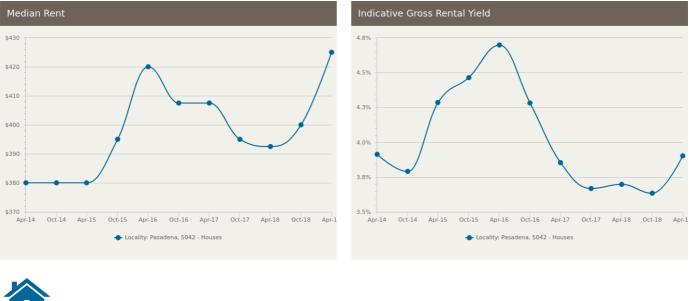
= number of units currently On the Market or Sold within the last 6 months

09 August 2019

fr



HOUSES: FOR RENT



HOUSES: RENTAL ACTIVITY SNAPSHOT

FOR RENT

There are no 2 bedroom Houses for rent in this suburb

3 ₿ 3 BEDROOMS **3A Land Crescent Pasadena 11 Colyer Street Pasadena** 4 SA 5042 SA 5042 2 1 Listed on 07 Aug 2019 Listed on 21 Jul 2019 \$565/W \$410/W î., ĵ_) **H** 1 BEDROOMS 23 Tacoma Boulevard 2 Pasadena SA 5042 3 Listed on 01 Aug 2019

ĵ_,

= number of houses observed as On the Market for Rent within the last month

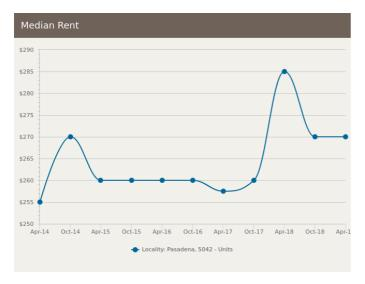
\$530/W

09 August 2019

:::



UNITS: FOR RENT



UNITS: RENTAL ACTIVITY SNAPSHOT



There are no 1 bedroom Units for rent in this suburb

3 **P**2 BEDROOMS 1 4/21 McDiarmid Avenue 3/4 Cawthorne Avenue Pasadena SA 5042 Pasadena SA 5042 1 Listed on 02 Aug 2019 Listed on 26 Jul 2019 \$270/W \$300/W î., ĵ_) 0 🖽 **H** 3 BEDROO There are no 3 bedroom Units for rent in this suburb

= number of units observed as On the Market for Rent within the last month

09 August 2019



▶ DISCLAIMER

CoreLogic Disclaimer

Whilst all reasonable effort is made to ensure the information in this publication is current, CoreLogic does not warrant the accuracy or completeness of the data and information contained in this publication and to the full extent not prohibited by law excludes all for any loss or damage arising in connection with the data and information contained in this publication.

The listing prices shown represent the first and last listing price CoreLogic recorded in the advertising campaign for the property. In some instances we may have derived the price from the advertisement text. Where we have been unable to derive the price from the advertisement text (for example "Auctions"), the discount calculations will be unavailable.

Census statistics are provided by the Australian Bureau of Statistics (ABS) available at http://www.abs.gov.au/ under Creative Commons Attribution 2.5 (http://creativecommons.org/licenses/by/2.5/au/legalcode).

State Government Copyright Notice and Disclaimer

SA - © 2019 Copyright in this information belongs to the South Australian Government and the South Australian Government does not accept any responsibility for the accuracy or completeness of the information or its suitability for purpose.

Publisher

RP Data Pty Ltd trading as CoreLogic Asia Pacific ABN 67 087 759 171 P: 1300 734 318 E: support@corelogic.com.au