Suburb Profile Report

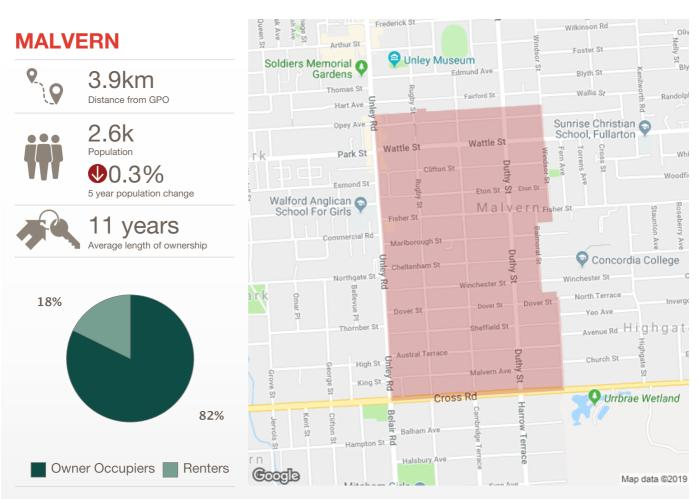
Malvern SA 5061

Prepared on: 09 August 2019

Prepared by:	Christos Raptis
Phone:	0407 836 954
Email:	christos@raptisrealestate.com.au







The size of Malvern is approximately 1.1 square kilometres. The population of Malvern in 2011 was 2,577 people. By 2016 the population was 2,568 showing a population decline of 0.3% in the area during that time. The predominant age group in Malvern is 60-69 years. Households in Malvern are primarily couples with children and are likely to be repaying over \$4000 per month on mortgage repayments. In general, people in Malvern work in a professional occupation. In 2011, 78.1% of the homes in Malvern were owner-occupied compared with 80.5% in 2016. Currently the median sales price of houses in the area is \$1,190,000.

#	Ē	S	\square
Total dwellings	Total new listings*	Median Value	Total number currently listed
876	48	\$1,182,173	10
179	9	\$374,022	1



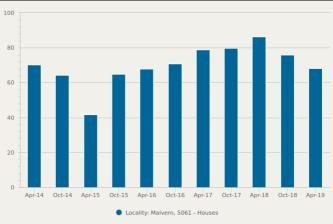
HOUSES: FOR SALE

Number Sold vs. Median Sale Price





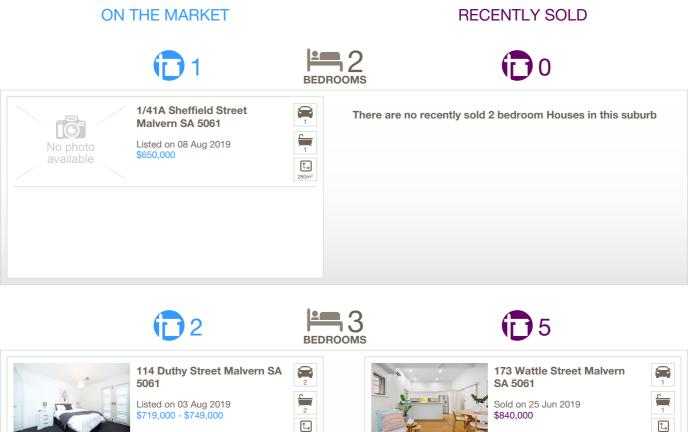
Average Days on Market vs. Average Vendor Discount



T	\$\$\$ Upper Quartile Price*	\$1,800,000	The 75th percentile sale price of sales over the past 12 months within the suburb.
	\$\$ Median Price*	\$1,190,000	The middle sale price of all transactions recorded over the past 12 months within the suburb. Note that sale prices lower than \$10,000 and higher than \$80,000,000 are excluded from the analysis.
\downarrow	\$ Lower Quartile Price*	\$881,000	The 25th percentile sale price of sales over the past 12 months within the suburb.
	*Statistics are calculated of	over a rolling 12 month period	







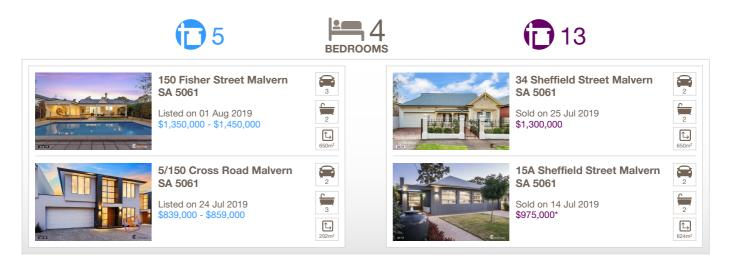
38 Austral Terrace Malvern SA 5061 Listed on 19 Jun 2019 UNDER CONTRACT



ĵ_)

SA 5061 \$1,700,000

î., **174 Fisher Street Malvern** Sold on 10 May 2019 1

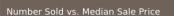


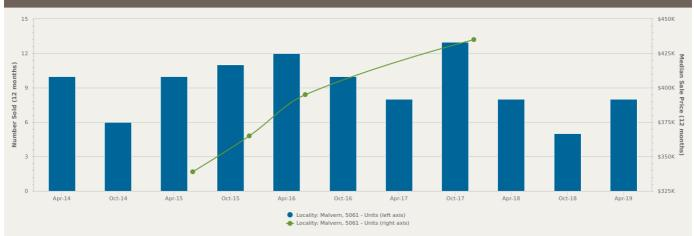
= number of houses currently On the Market or Sold within the last 6 months

*Agent advised

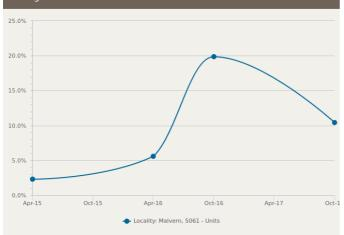


UNITS: FOR SALE



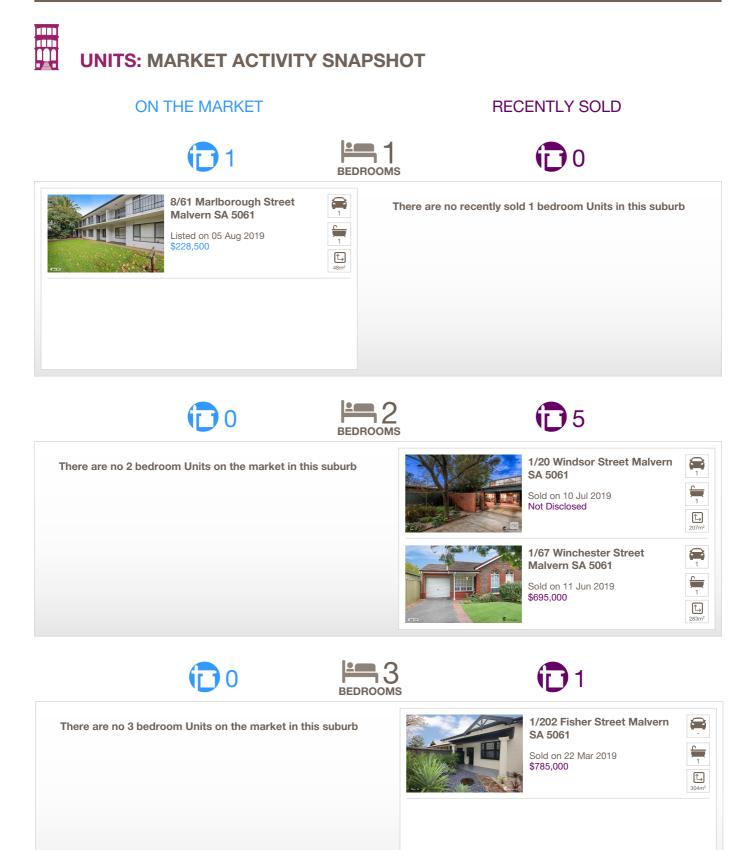


Change in Median Price



ſ	Upper Quartile Price*	\$519,000	The 75th percentile sale price of sales over the past 12 months within the suburb.
	Median Price*	\$435,000	The middle sale price of all transactions recorded over the past 12 months within the suburb. Note that sale prices lower than \$10,000 and higher than \$80,000,000 are excluded from the analysis.
\downarrow	\$ Lower Quartile Price*	\$404,250	The 25th percentile sale price of sales over the past 12 months within the suburb.
•	*Statistics are calculated ove	er a rolling 12 month period	





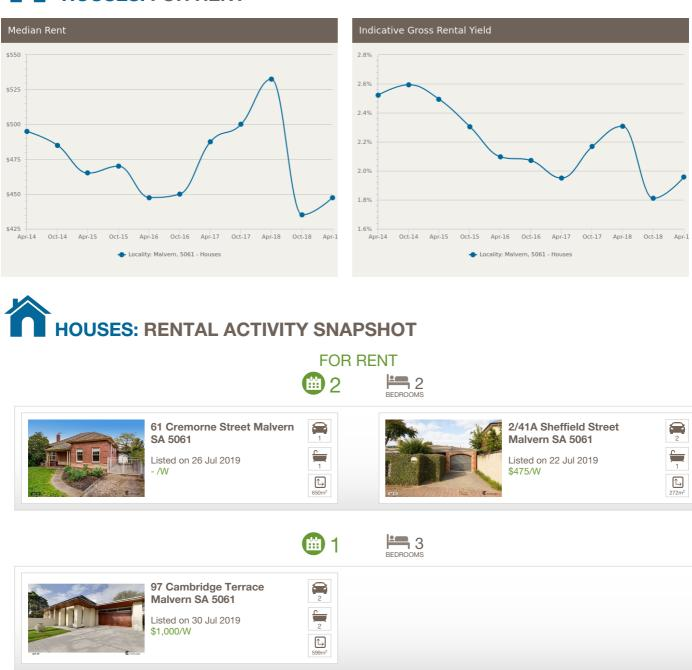
= number of units currently On the Market or Sold within the last 6 months

09 August 2019

ſī



HOUSES: FOR RENT



()) BEDROOMS There are no 4 bedroom Houses for rent in this suburb

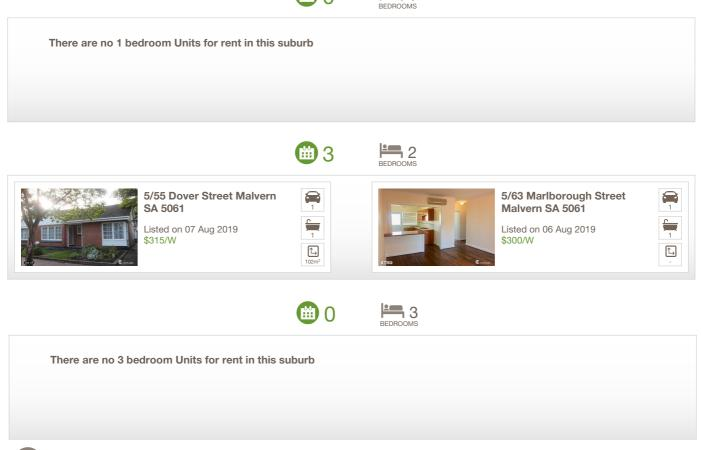
H

= number of houses observed as On the Market for Rent within the last month



UNITS: FOR RENT





= number of units observed as On the Market for Rent within the last month

09 August 2019



▶ DISCLAIMER

CoreLogic Disclaimer

Whilst all reasonable effort is made to ensure the information in this publication is current, CoreLogic does not warrant the accuracy or completeness of the data and information contained in this publication and to the full extent not prohibited by law excludes all for any loss or damage arising in connection with the data and information contained in this publication.

The listing prices shown represent the first and last listing price CoreLogic recorded in the advertising campaign for the property. In some instances we may have derived the price from the advertisement text. Where we have been unable to derive the price from the advertisement text (for example "Auctions"), the discount calculations will be unavailable.

Census statistics are provided by the Australian Bureau of Statistics (ABS) available at http://www.abs.gov.au/ under Creative Commons Attribution 2.5 (http://creativecommons.org/licenses/by/2.5/au/legalcode).

State Government Copyright Notice and Disclaimer

SA - © 2019 Copyright in this information belongs to the South Australian Government and the South Australian Government does not accept any responsibility for the accuracy or completeness of the information or its suitability for purpose.

Publisher

RP Data Pty Ltd trading as CoreLogic Asia Pacific ABN 67 087 759 171 P: 1300 734 318 E: support@corelogic.com.au