Suburb Profile Report

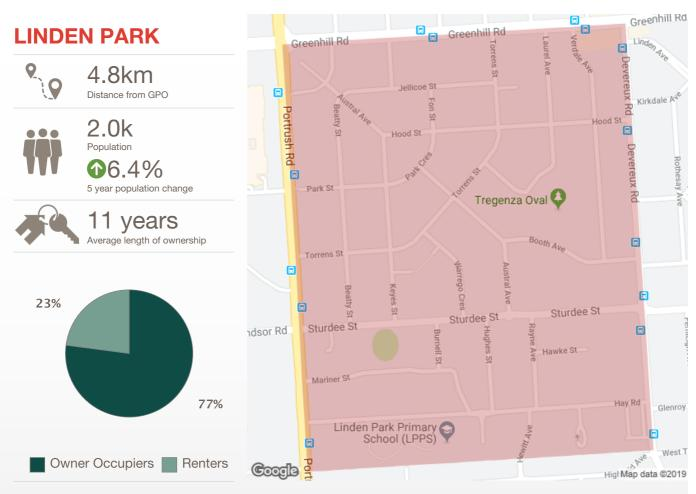
Linden Park SA 5065

Prepared on: 09 August 2019

Prepared by:	Christos Raptis	
Phone:	0407 836 954	
Email:	christos@raptisrealestate.com.au	





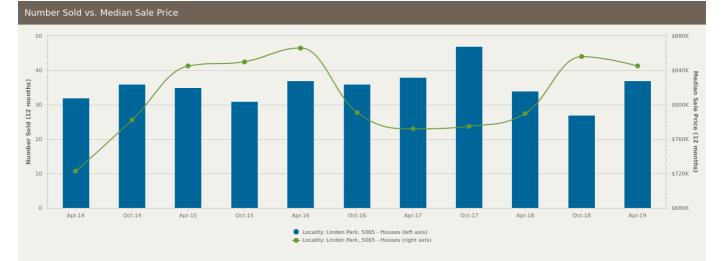


The size of Linden Park is approximately 0.8 square kilometres. It has 6 parks covering nearly 7.5% of total area. The population of Linden Park in 2011 was 1,887 people. By 2016 the population was 2,007 showing a population growth of 6.4% in the area during that time. The predominant age group in Linden Park is 10-19 years. Households in Linden Park are primarily couples with children and are likely to be repaying \$1800 - \$2399 per month on mortgage repayments. In general, people in Linden Park work in a professional occupation. In 2011, 75% of the homes in Linden Park were owner-occupied compared with 74.5% in 2016. Currently the median sales price of houses in the area is \$845,000.

Total dwellings	Total new listings*	Median Value	Total number currently listed
694	50	\$938,337	6
209	9	\$385,563	3



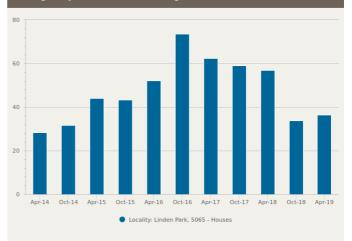
HOUSES: FOR SALE



Change in Median Price



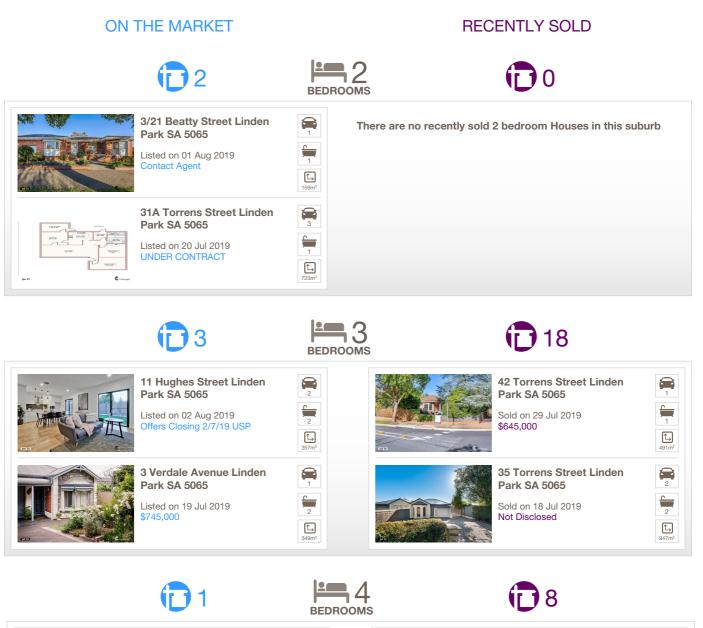
Average Days on Market vs. Average Vendor Discount

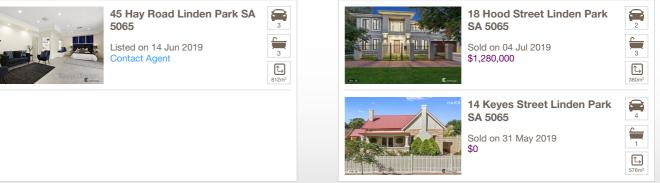


	Upper Quartile Price*	\$925,500	The 75th percentile sale price of sales over the past 12 months within the suburb.
	\$\$ Median Price*	\$845,000	The middle sale price of all transactions recorded over the past 12 months within the suburb. Note that sale prices lower than \$10,000 and higher than \$80,000,000 are excluded from the analysis.
\downarrow	S Lower Quartile Price*	\$750,000	The 25th percentile sale price of sales over the past 12 months within the suburb.
	*Statistics are calculated ove	r a rolling 12 month period	









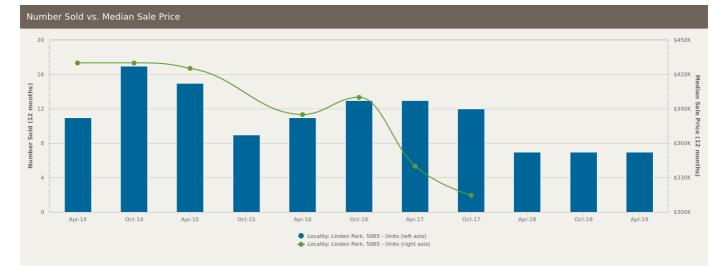
= number of houses currently On the Market or Sold within the last 6 months

09 August 2019

(r



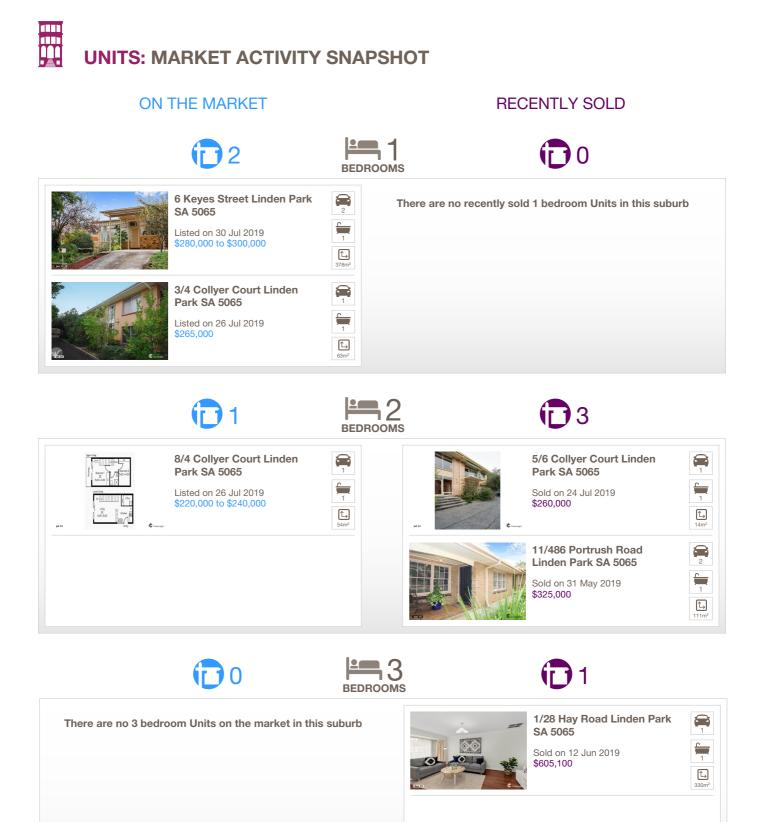
UNITS: FOR SALE



Change in Median Price Average Days on Market vs. Average Vendor Discount 30.0% 50 20.0% 40 10.0% 30 0.0% 20 -10.0% 10 -20.0% -30.0% Apr-14 0 Oct-14 Apr-15 Oct-15 Apr-16 Oct-16 Apr-17 Oct-1 Mar-17 - Locality: Linden Park, 5065 - Units Locality: Linden Park, 5065 - Units

1	\$\$\$ Upper Quartile Price*	\$407,750	The 75th percentile sale price of sales over the past 12 months within the suburb.
	\$\$ Median Price*	\$314,500	The middle sale price of all transactions recorded over the past 12 months within the suburb. Note that sale prices lower than \$10,000 and higher than \$80,000,000 are excluded from the analysis.
\downarrow	\$ Lower Quartile Price*	\$283,750	The 25th percentile sale price of sales over the past 12 months within the suburb.
	*Statistics are calculated ove	er a rolling 12 month period	





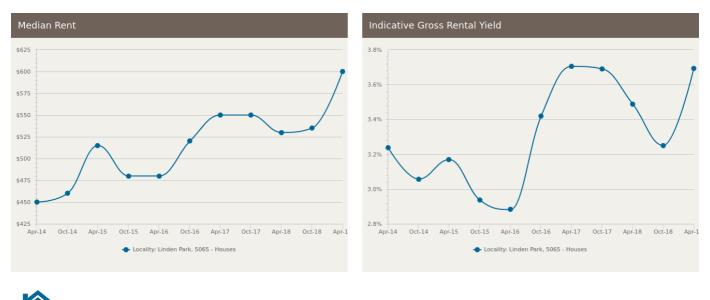
09 August 2019

ſī

= number of units currently On the Market or Sold within the last 6 months



HOUSES: FOR RENT



HOUSES: RENTAL ACTIVITY SNAPSHOT

FOR RENT

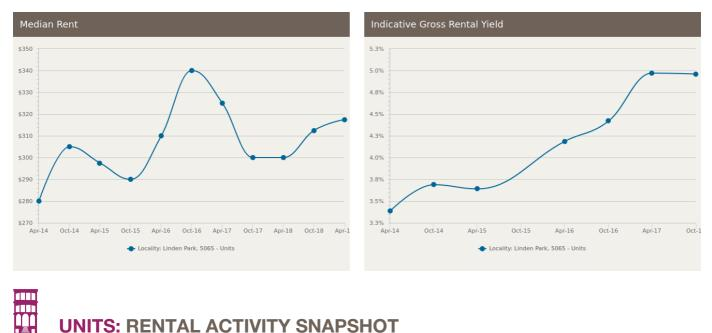
There are no 2 bedroom Houses for rent in this suburb

7 ₿ 3 BEDROOMS 20 Jellicoe Street Linden **4 Verdale Avenue Linden** 1 Park SA 5065 Park SA 5065 2 Listed on 07 Aug 2019 Listed on 07 Aug 2019 2 \$520/W \$685/W î., 1 **L** 1 BEDROOMS 8 Hawke Street Linden Park SA 5065 2 Listed on 22 Jul 2019 \$620/W ĵ_, C.com

= number of houses observed as On the Market for Rent within the last month



UNITS: FOR RENT



UNITS: RENTAL ACTIVITY SNAPSHOT

FOR RENT **H** BEDROOMS

There are no 1 bedroom Units for rent in this suburb

3 **1**2 BEDROOMS 3 1 3/454 Portrush Road Linden 16/6 Collyer Court Linden Park SA 5065 Park SA 5065 1 Listed on 05 Aug 2019 Listed on 30 Jul 2019 1 \$290/W \$320/W î., ĵ_) **L** 3 **())** BEDROC There are no 3 bedroom Units for rent in this suburb

= number of units observed as On the Market for Rent within the last month

09 August 2019

....



▶ DISCLAIMER

CoreLogic Disclaimer

Whilst all reasonable effort is made to ensure the information in this publication is current, CoreLogic does not warrant the accuracy or completeness of the data and information contained in this publication and to the full extent not prohibited by law excludes all for any loss or damage arising in connection with the data and information contained in this publication.

The listing prices shown represent the first and last listing price CoreLogic recorded in the advertising campaign for the property. In some instances we may have derived the price from the advertisement text. Where we have been unable to derive the price from the advertisement text (for example "Auctions"), the discount calculations will be unavailable.

Census statistics are provided by the Australian Bureau of Statistics (ABS) available at http://www.abs.gov.au/ under Creative Commons Attribution 2.5 (http://creativecommons.org/licenses/by/2.5/au/legalcode).

State Government Copyright Notice and Disclaimer

SA - © 2019 Copyright in this information belongs to the South Australian Government and the South Australian Government does not accept any responsibility for the accuracy or completeness of the information or its suitability for purpose.

Publisher

RP Data Pty Ltd trading as CoreLogic Asia Pacific ABN 67 087 759 171 P: 1300 734 318 E: support@corelogic.com.au